

Bovine Osteocalcin Monoclonal Antibody

ORDERING INFORMATION

Catalog No.: 50118 Clone No.: OCG2 **Size:** 100ug

Format: Antibody was purified by column chromatography, dissolved in 10mM PBS, pH7.4, containing 1.0% bovine serum albumin, and then lyophilized. The lyophilized antibody does not

contain preservative.

BACKGROUND

Osteocalcin is a noncollagenous, 49 amino acid glutamate-rich polypeptide bone matrix protein with a molecular weight of about 5800Da. Osteoblasts produce osteocalcin and incorporate it into the bone matrix. Osteocalcin is released into the circulation from the matrix during bone resorption and, therefore, is considered a marker of bone turnover rather than a specific marker of bone formation.

SPECIFICATION SUMMARY

Antigen: Bovine osteocalcin Host Species: Mouse Antibody Subtype: IgG1

Specificity: Epitope within residues 45-49; human and bovine.

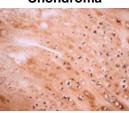
APPLICATIONS

Sandwich ELISA: 1-10ug/ml with immobilized antigen, pair with catalog no. 50116. Immunoblotting: 1-10ug/ml, reducing or non-reducing conditions.

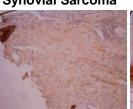
Immunohistochemistry: 1-10ug/ml, frozen or paraffin-embedded tissue after proteinase K

(0.4m/ml) antigen retrieval.





Synovial Sarcoma



Synovial Sarcoma

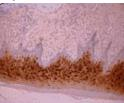


Figure. Immunohistochemistry: 1-10ug/ml, frozen or paraffin-embedded tissue after proteinase K (0.4m/ml) antigen retrieval. Chondroma: Human bone tumor. Synovial Sarcoma: human osteosarcoma.

Endusers should determine optimal concentrations for their applications.

DILUTION INSTRUCTIONS

Dissolve lyophilized antibody in 50ul of distilled water (2.0mg/ml final concentration) then dilute further for applications in PBS or media that is identical to that used in the assay system.

STORAGE AND STABILITY

Store stock solution (2.0 mg/ml) in aliquots at -20°C for 1 year, or at 4°C for 6 months after adding 0.1% sodium azide. Avoid repeated freeze-thaw cycles. Diluted antibody should not be stored.

For in vitro investigational use only. Not intended for therapeutic or diagnostic procedures.